# KH GEFRAN

PRESSURE TRANSMITTER



#### Main Features

- Ranges: from 4 to 1000 bar
- Nominal Output Signal: 0...10Vdc (3 wires) / 4...20mA (2 wires) 0.5...4.5 v ratiometric
- · Compact size
- · Wetted parts: Stainless steel
- SIL 2 certified according to IEC/EN 62061:2005

KH transmitters are based on film sensing element deposited on stainless steel diaphragm. Thanks to the latest state of the art SMD electronics and compact all stanless steel construction, these products are extremely robust and reliable, with SIL2 certification supplied as standard.

KH transmitters are suitable for all industrial applications, specially on hydraulics (presses, pumps, power pack, fluid power, etc.) with severe conditions usually with high level of shock, vibration, pressure and temperature peaks, as typical for mobile machines environment.

#### **TECHNICAL DATA**

Output signal	VOLTAGE	RATIOMETRIC	CURRENT			
Non Linearity (BFSL)	BFSL) ± 0.15% FS (typ) ± 0.25% FS (max)					
Hysteresis	+ 0.1% FS (typ) + 0.15% FS (max)					
Repeatability	± 0.025% FS (typ) ± 0.05% FS (max)					
Zero offset tolerance	± 0.15% FS (typ) ± 0.25% FS (max)					
Span offset tolarance	± 0.15% FS (typ) ± 0.25% FS (max)					
Accuracy at room temperature (1)	< ± 0.5% FS					
Pressure ranges (2)	From 4 bar to 1000 bar (See table)					
Overvoltage	32 Vdc max					
Overpressure (without degrading performance)	See table					
Pressure containment (burst test)		See table				
Pressure Media	Fluids compatible with Stainless Steel AISI 430F and 17-4 PH					
Housing	Stainless Steel AISI 304					
Power supply	1530Vdc	5V ±0.25 V	1030Vdc			
Dielectric strenght						
Zero output signal	0 V (N); 0.1 V (C)	0.5 V (X)	4 mA (E)			
Full scale output signal	10 V (N); 10.1 V (C)	4.5 V (X)	20 mA (E)			
Allowed load	≥5	see load diagram				
Long term stability	ity < 0.2% FSO/per year					
Operating temperature range (process)	-40+125°C (-40+257°F)					
Operating temperature range (ambient)	-40+105°C (-40+221°F)					
Compensated temperature range	-20+85°C (-4+185°F)					
Storage temperature range	-40+125°C (-40+257°F)					
Temperature effects over compensated range (zero)	± 0.01% FS/°C typ (± 0.02% FS/°C max.)					
Temperature effects over compensated range (span)	± 0.019	% FS/°C typ (± 0.02% FS/°C	C max.)			
Response time (1090%FSO)	< 1 msec.					
Warm-up time (3)	< 30 sec.					
Mounting position effects	Negligible					
Humidity	Up to 100%RH non-condensing					
Weight	80-120 gr. nominal					
Mechanical shock						
Vibrations						
Ingress protection						
Output short circuit and reverse polarity protection		YES				
CE Conformity	Accor	ding to EC Directive 2004/1	08/CE			

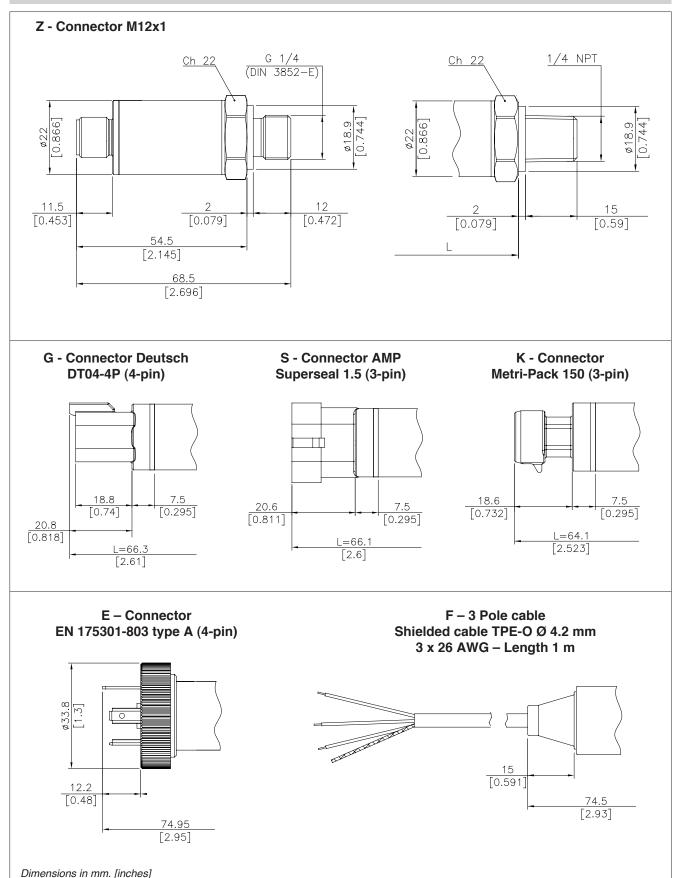
Incl. Non-Linearity, Hysteresis, Repeatability, Zero-offset and Span-offset (acc. to IEC 61298-2)
The operating pressure range is intended from 0.5% to 100% FS

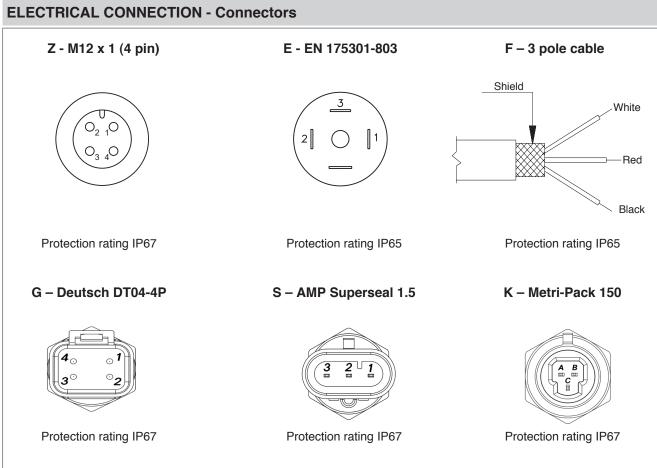
3 Time within which the rated performance is achieved

## PRESSURE RANGES

RANGE (Bar)	4	6	10	16	20	25	40	60	100	160	200	250	400	600	1000
Overpressure (Bar)	8	12	20	32	40	50	80	120	200	320	400	500	800	1200	1200
Burst pressure (Bar)	16	24	40	64	80	100	160	240	400	640	800	1000	1500	1500	1500

## **MECHANICAL DIMENSIONS**

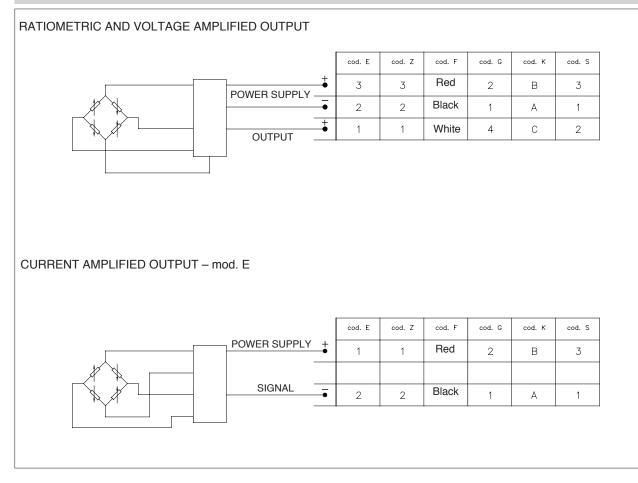




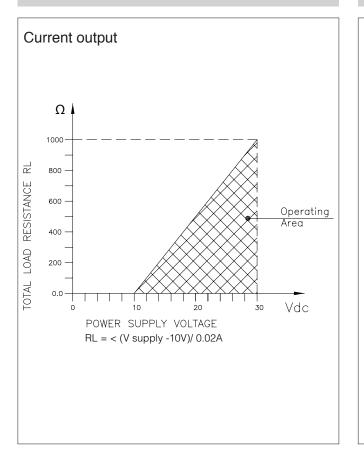
#### Notes:

- 1. The IP rating specified in this document normally applies with the suitable female connector plugged-in and properly wired.
- 2. The pressure transducers with measuring range of 60 bar and below require vented cable and/or mating connector, to allow the compensation of the atmospheric pressure reference.

## **ELECTRICAL CONNECTION - Connection diagrams**



## LOAD DIAGRAM

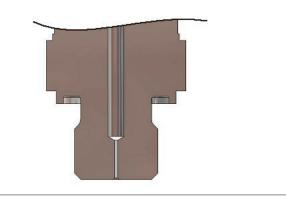


#### PRESSURE PEAKS PROTECTION

Many industrial applications, especially in hydraulics, could present dangerous phenomena like cavitation, liquid hammer or pressure peaks, due for example to pumps start and stop or fast closing of a valve. These phenomena can be harmful to the transducer.

The KH series, upon request, is available with an integrated pressure snubber which, thanks to a 0.5 mm diameter through hole, eliminates these harmful peaks, to protect the transducer.

Contact Gefran to request the version with pressure snubber.



# SIL CERTIFICATION (Safety Integrity Level) – FUNCTIONAL SAFETY

Safety is a critical requirement especially for machine builders.

The new European Directive 2006/42/EC defines all the essential requirements in this regard.

In the context of functional safety, the European directive is received by the technical standard **IEC/EN 62061** "Safety of machinery - Functional safety of safety-related electrical, electronic and programmable electronic control systems" (SRECS).

KH pressure transmitters are certified SIL CL 2 by the Certification Body TÜV Rheinland in accordance with that rule, for use in applications "High Demand Mode" and then may be used in SRECS systems of machinery, where the safety variable to control will be the pressure of a fluid.

#### NOTES:

- 1) For models with voltage amplified output, SIL certification is only available for versions with output at atmospheric pressure greater than zero volts (ie: 0.1 ... 10.1 V)
- 2) Full specifications and installation and user manual of KH certified SIL 2 can be downloaded directly from the website www.gefran.com

#### ACCESSORIES ON REQUEST

#### **Connectors Plugs**

Connection E EN 175301-803 4 pin DIN Type A (P 18) - Prot. IP65

Connection Z

4 pin connector M12 x 1 - Prot. IP67

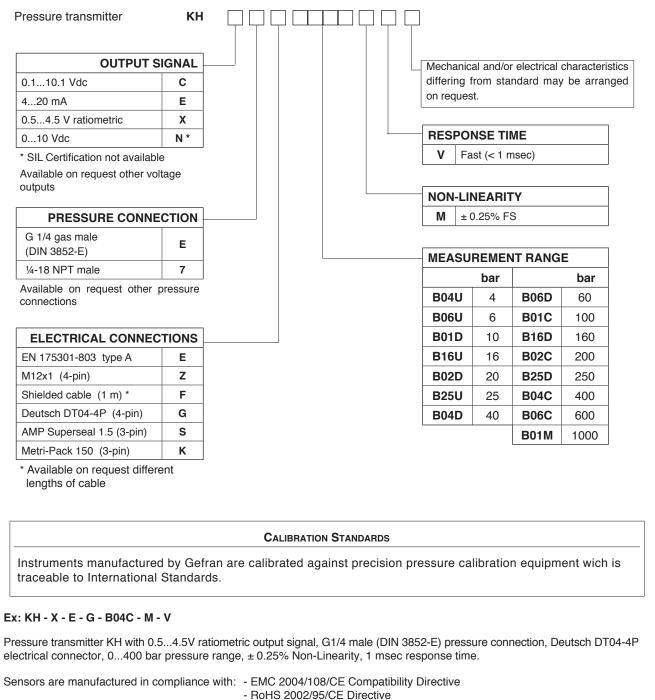
**CON 064** 

CON 293

## **EXTENSION CABLES**

IP67 female connector M12 x 1 + 2 m of cable	CAV220	Cab	Cable color code		
IP67 female connector M12 x 1 + 3 m of cable	CAV221	Pin	Wire		
IDCZ female connector M10 y 1 y 5 m of echle	CAV000	1	Brown		
IP67 female connector M12 x 1 + 5 m of cable	CAV222	2	White		
IP67 female connector M12 x 1 + 10 m of cable	CAV223	3	Blue		
		4	Black		

## **ORDERING INFORMATION**



- 2006/42/CE Machinery Directive

Electrical installation requirements and Conformity certificate are available on our web site: www.gefran.com

GEFRAN spa reserves the right to make any kind of design or functional modification at any moment without prior notice.



GEFRAN spa via Sebina, 74 25050 PROVAGLIO D'ISEO (BS) - ITALIA tel. 0309888.1 - fax. 0309839063 Internet: http://www.gefran.com